

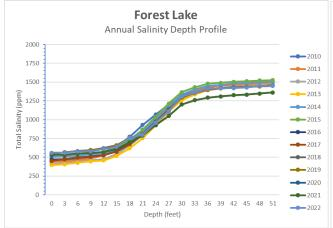
2022 Forest Lake Water Quality Review

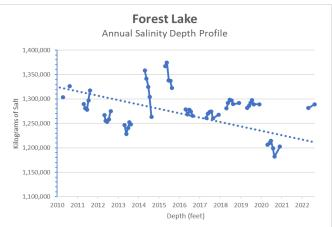
Results

2022 Seaso	วท
------------	----

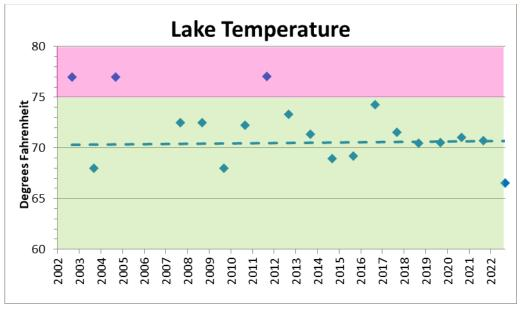
Parameter	Average	Target Range	Status
Temperature	66.7 °F	Less Than 75 °F	Healthy
Dissolved Oxygen	8.2 mg/L	4.0 – 12.0 mg/L	Healthy
Total Phosphorus	92.5 ppb	0 – 100 ppb	Healthy
Phosphate	40 ppb	0 – 100 ppb	Healthy
Nitrate-Nitrogen	63 ppb	0 – 200 ppb	Healthy
Chlorophyll-a	6 ppb	0 – 7.3 ppb	Healthy
Transparency	9.3 feet	More than 6.5 feet	Healthy
рН	7.9 S.U.	7.0 – 9.0 S.U.	Healthy
Total Dissolved Solids	535 ppm	0 – 1,000 ppm	Healthy
Conductivity	1,070 ppm	0 – 1,500 ppm	Healthy
Alkalinity	136 ppm	100 – 250 ppm	Healthy
Sulfate	15.3 ppm	3 – 30 ppm	Healthy
Fluoride	0.1 ppm	0.01 – 0.30 ppm	Healthy
Chloride	308 ppm	0 – 230 ppm	High

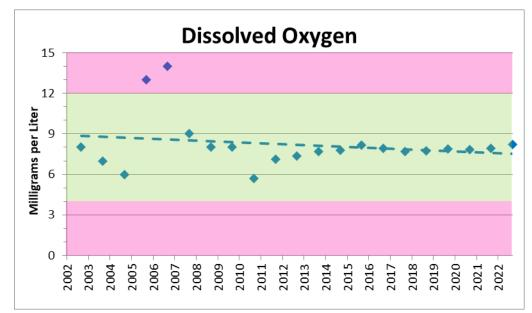
Category	Water Quality Parameter	Trophic State Index (season average)	Classifciation
Nutrients	Total Phosphorus	69	Eutrophic
Plant Production	Chlorophyll	46	Mesotrophic
Clarity	Transparency	43	Mesotrophic



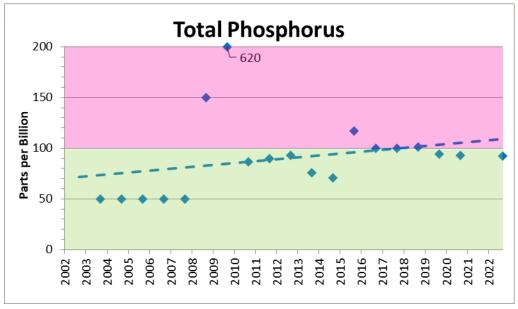


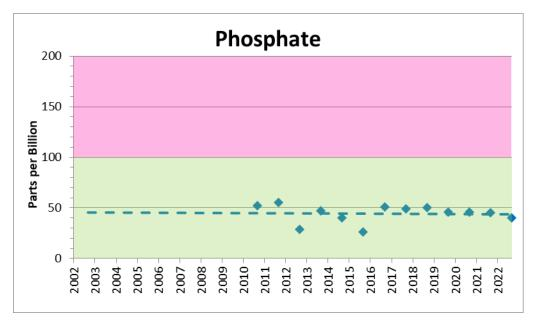




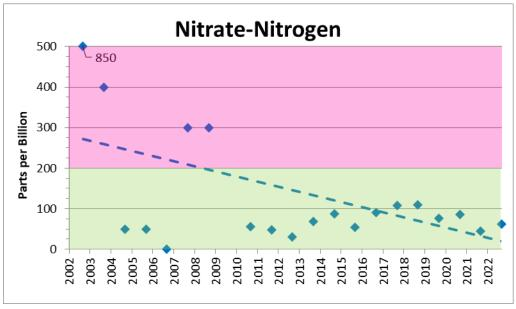


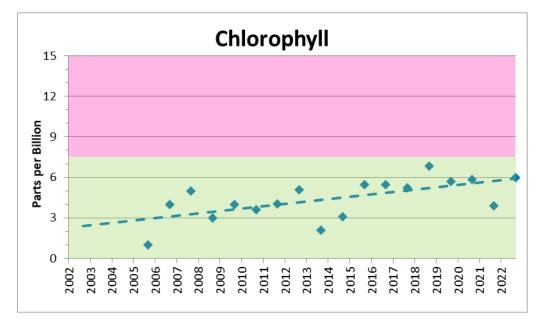




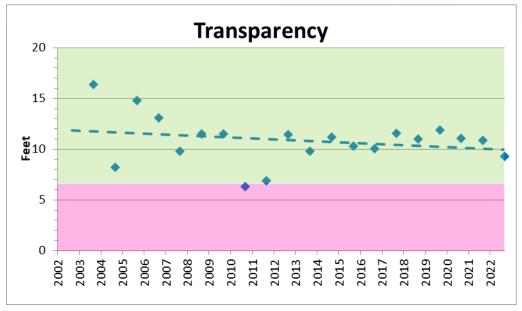


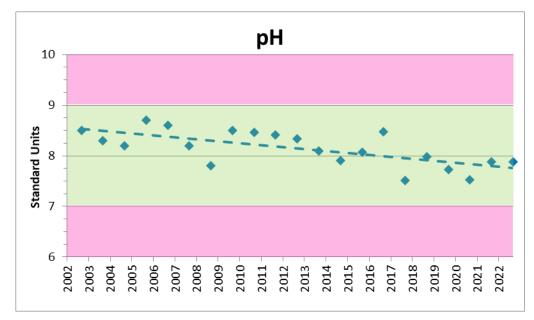




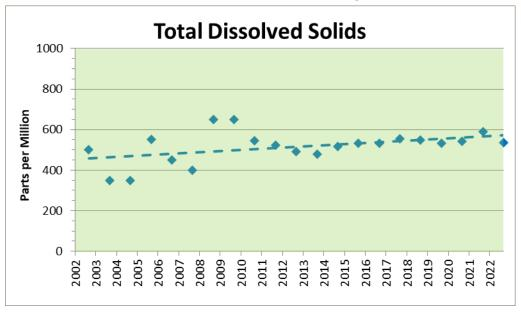


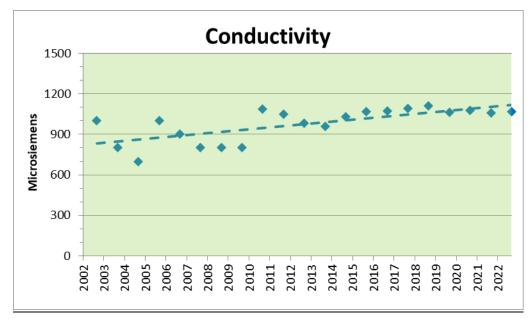




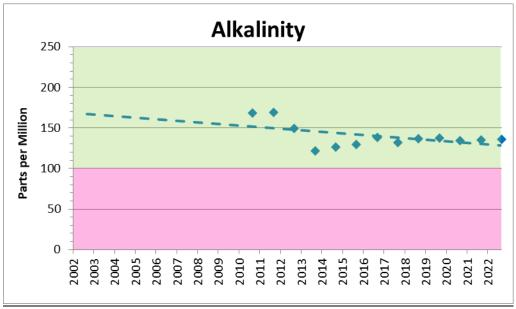


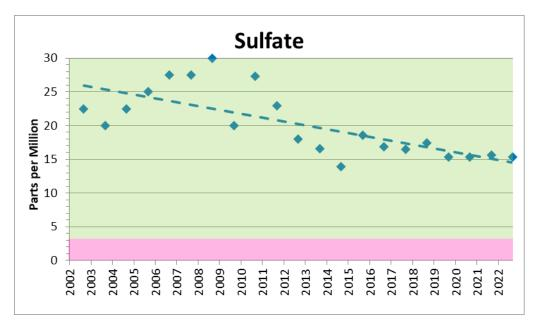




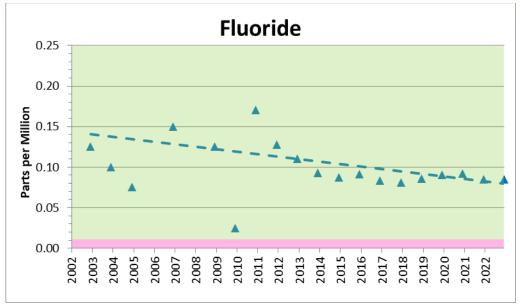


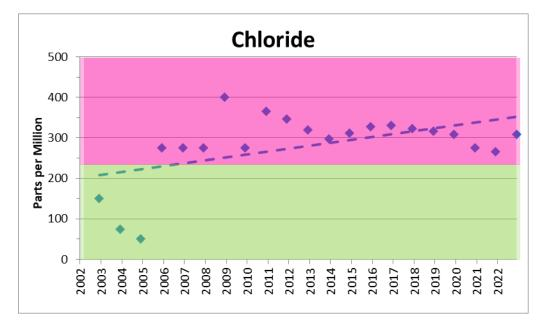














9353 Hill Road • Swartz Creek, MI 48473 (810) 635-4400 • Fax (810) 635-4404

